Lecture 2

- Linearization
- Stability definitions
- Simulation in Matlab/Simulink

Material

- Glad& Ljung Ch. 11, 12.1,(Khalil Ch 2.3, part of 4.1, and 4.3)
- Lecture slides

Today's Goal

To be able to

- linearize, both around equilibria and trajectories
- explain definitions of stability
- check local stability and local controllability at equilibria
- simulate in Simulink

Example - Linearization around equilibrium point

The linearization of

$$\ddot{x}(t) = \frac{g}{l}\sin x(t)$$

around the equilibrium $x^* = n\pi$ is given by

$$\ddot{\tilde{x}}(t) = \frac{g}{l}\sin(n\pi + \tilde{x}(t)) \approx \frac{g}{l}(-1)^n \tilde{x}(t)$$

Hint:
$$\sin(\alpha + \beta) = \sin(\alpha)\cos(\beta) + \sin(\beta)\cos(\alpha)$$

Linearization Around a Trajectory

Idea:

Make Taylor-expansion around a known solution $\{x^*(t), u^*(t)\}$

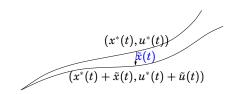
Neglect small terms (*i.e.*, keep the linear terms, as these will locally dominate over the higher order terms).

Let

$$dx^*/dt = f(x^*(t), u^*(t))$$
 be a known solution

How will a small deviation $\{\tilde{x}, \tilde{u}\}$ from this solution behave?

$$\frac{d(x^* + \tilde{x})}{dt} = f(x^*(t) + \tilde{x}(t), u^*(t) + \tilde{u}(t))$$



2 minute exercise: Linearize

$$\ddot{x} + \dot{x}^3 - \dot{x}^2 - x = u$$

around the solution

$$x^*(t) = e^t, \qquad u^*(t) = e^{3t} - e^{2t}$$

Hint: First check if (x^*, u^*) is a solution. Then plug-in $x(t) = e^t + \tilde{x}(t), \, u(t) = e^{3t} - e^{2t} + \tilde{u}(t), \, \text{expand the expressions,}$ and finally remove higher order terms (≥ 2) of \tilde{x} and \tilde{u} .

Linearization, explicit form

Consider $\dot{x}(t) = f(x(t), u(t))$ and assume $\dot{x}^* = f(x^*(t), u^*(t))$

The linearization around $(x^*(t), u^*(t))$ is given by

$$\frac{d}{dt}(x(t) - x^*(t)) = A(t) \cdot (x(t) - x^*(t)) + B(t) \cdot (u(t) - u^*(t))$$

where (if dim $x = \dim u = 2$)

$$A(t) = \frac{\partial f}{\partial x}\Big|_{(x^*,u^*)} = \begin{bmatrix} \frac{\partial f_1}{\partial x_1} & \frac{\partial f_1}{\partial x_2} \\ \frac{\partial f_2}{\partial x_1} & \frac{\partial f_2}{\partial x_2} \end{bmatrix}\Big|_{(x^*(t),u^*(t))}$$

$$B(t) = \frac{\partial f}{\partial u}\Big|_{(x^*,u^*)} = \begin{bmatrix} \frac{\partial f_1}{\partial u_1} & \frac{\partial f_1}{\partial u_2} \\ \frac{\partial f_2}{\partial u_1} & \frac{\partial f_2}{\partial u_2} \end{bmatrix}\Big|_{(x^*(t),u^*(t))}$$

Linearization, cont'd

The linearization of the output equation

$$y(t) = h(x(t), u(t))$$

around the nominal output $y^*(t) = h(x^*(t), u^*(t))$ is given by

$$(y(t) - y^*(t)) = C(t)(x(t) - x^*(t)) + D(t)(u(t) - u^*(t))$$

where (if dim $y = \dim x = \dim u = 2$)

$$\begin{split} C(t) &= \left. \frac{\partial h}{\partial x} \right|_{(x^*,u^*)} = \begin{bmatrix} \frac{\partial h_1}{\partial x_1} & \frac{\partial h_1}{\partial x_2} \\ \frac{\partial h_2}{\partial x_1} & \frac{\partial h_2}{\partial x_2} \end{bmatrix} \right|_{(x^*(t),u^*(t))} \\ D(t) &= \left. \frac{\partial h}{\partial u} \right|_{(x^*,u^*)} = \begin{bmatrix} \frac{\partial h_1}{\partial u_1} & \frac{\partial h_1}{\partial u_2} \\ \frac{\partial h_2}{\partial u_1} & \frac{\partial h_2}{\partial u_2} \end{bmatrix} \right|_{(x^*(t),u^*(t))} \end{split}$$

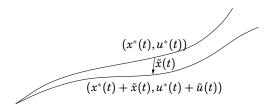
Linearization Around a Trajectory, cont.

Let $(x^*(t), u^*(t))$ denote a solution to $\dot{x} = f(x, u)$ and consider another solution $(x(t), u(t)) = (x^*(t) + \tilde{x}(t), u^*(t) + \tilde{u}(t))$:

$$\dot{x}(t) = f(x^*(t) + \tilde{x}(t), u^*(t) + \tilde{u}(t))$$

$$= f(x^*(t), u^*(t)) + \frac{\partial f}{\partial x}(x^*(t), u^*(t))\tilde{x}(t)$$

$$+ \frac{\partial f}{\partial u}(x^*(t), u^*(t))\tilde{u}(t) + \mathcal{O}(\|\tilde{x}, \tilde{u}\|^2)$$



State-space form

Hence, for small (\tilde{x}, \tilde{u}) , approximately

$$\dot{\tilde{x}}(t) = A(x^*(t), u^*(t))\tilde{x}(t) + B(x^*(t), u^*(t))\tilde{u}(t)$$

where (if dim x = 2, dim u = 1)

$$A(x^*(t), u^*(t)) = \frac{\partial f}{\partial x}(x^*(t), u^*(t)) = \begin{bmatrix} \frac{\partial f_1}{\partial x_1} & \frac{\partial f_1}{\partial x_2} \\ \frac{\partial f_2}{\partial x_1} & \frac{\partial f_2}{\partial x_2} \end{bmatrix} \Big|_{(x^*(t), u^*(t))}$$

$$B(x^*(t), u^*(t)) = \frac{\partial f}{\partial u}(x^*(t), u^*(t)) = \begin{bmatrix} \frac{\partial f_1}{\partial u_1} \\ \frac{\partial f_2}{\partial u_1} \end{bmatrix} \Big|_{(x^*(t), u^*(t))}$$

Note that A and B are **time dependent!** However, if we don't linearize around a trajectory but linearize around an equilibrium point $(x^*(t), u^*(t)) \equiv (x^*, u^*)$ then A and B are constant.

Linearization, cont'd

The linearization of the output equation

$$y(t) = h(x(t), u(t))$$

around the nominal output $y^*(t) = h(x^*(t), u^*(t))$ is given by

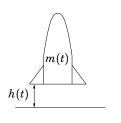
$$(y(t) - y^*(t)) = C(t)(x(t) - x^*(t)) + D(t)(u(t) - u^*(t))$$

where (if dim $y = \dim x = 2$, dim u = 1)

$$C(t) = \frac{\partial h}{\partial x}\Big|_{(x^*,u^*)} = \begin{bmatrix} \frac{\partial h_1}{\partial x_1} & \frac{\partial h_1}{\partial x_2} \\ \frac{\partial h_2}{\partial x_1} & \frac{\partial h_2}{\partial x_2} \end{bmatrix}\Big|_{(x^*(t),u^*(t))}$$

$$D(t) = \frac{\partial h}{\partial u}\Big|_{(x^*,u^*)} = \begin{bmatrix} \frac{\partial h_1}{\partial u_1} \\ \frac{\partial h_2}{\partial u_1} \end{bmatrix}\Big|_{(x^*(t),u^*(t))}$$

Example: Rocket



$$egin{aligned} \dot{h}(t) &= v(t) \ \dot{v}(t) &= -g + rac{v_e u(t)}{m(t)} \ \dot{m}(t) &= -u(t) \end{aligned}$$

Let
$$u^*(t) \equiv u^* > 0$$
; $x^*(t) = \begin{vmatrix} h^*(t) \\ v^*(t) \\ m^*(t) \end{vmatrix}$; $m^*(t) = m^* - u^*t$.

Linearization:
$$\dot{\tilde{x}}(t) = \begin{bmatrix} 0 & 1 & 0 \\ 0 & 0 & \frac{-v_e u^*}{m^*(t)^2} \\ 0 & 0 & 0 \end{bmatrix} \tilde{x}(t) + \begin{bmatrix} 0 \\ \frac{v_e}{m^*(t)} \\ -1 \end{bmatrix} \tilde{u}(t)$$

Part II: Stability definitions

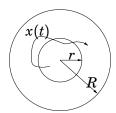
Local Stability

Consider $\dot{x} = f(x)$ where $f(x^*) = 0$

Definition The equilibrium x^* is **stable** if, for any R>0, there exists r>0, such that

$$||x(0) - x^*|| < r \implies ||x(t) - x^*|| < R$$
, for all $t \ge 0$

Otherwise the equilibrium point x^* is **unstable**.



Asymptotic Stability

Definition The equilibrium x^* is **locally asymptotically stable** (LAS) if it

- 1) is stable
- 2) there exists r > 0 so that if $||x(0) x^*|| < r$ then

$$x(t) \longrightarrow x^*$$
 as $t \longrightarrow \infty$.

(PhD-exercise: Show that 1) does not follow from 2))

Global Asymptotic Stability

Definition The equilibrium is said to be **globally** asymptotically stable (GAS) if it is LAS and for all x(0) one has

$$x(t) \to x^*$$
 as $t \to \infty$.

Part III: Check local stability and controllability

Lyapunov's Linearization Method

Theorem Assume

$$\dot{x} = f(x)$$

has the linearization

$$\frac{d}{dt}(x(t) - x^*) = A(x(t) - x^*)$$

around the equilibrium point x^* and put

$$\alpha(A) = \max \operatorname{Re}(\lambda(A))$$

- ▶ If $\alpha(A)$ < 0, then $\dot{x} = f(x)$ is LAS at x^* ,
- ▶ If $\alpha(A) > 0$, then $\dot{x} = f(x)$ is unstable at x^* ,
- If $\alpha(A) = 0$, then no conclusion can be drawn.

(Proof in Lecture 4)

Example

The linearization of

$$\dot{x}_1 = -x_1^2 + x_1 + \sin(x_2)$$

 $\dot{x}_2 = \cos(x_2) - x_1^3 - 5x_2$

at
$$x^* = \begin{pmatrix} 1 \\ 0 \end{pmatrix}$$
 gives $A = \begin{pmatrix} -1 & 1 \\ -3 & -5 \end{pmatrix}$

Eigenvalues are given by the characteristic equation

$$0 = \det(\lambda I - A) = (\lambda + 1)(\lambda + 5) + 3$$

This gives $\lambda = \{-2, -4\}$, which are both in the left half-plane, hence the *nonlinear system* is LAS around x^* .

Local Controllability

Theorem Assume

$$\dot{x} = f(x, u)$$

has the linearization

$$\frac{d}{dt}(x(t) - x^*) = A(x(t) - x^*) + B(u(t) - u^*)$$

around the equilibrium (x^*, u^*) then

► (A, B) controllable $\Rightarrow f(x, u)$ nonlinear locally controllable

Here **nonlinear locally controllable** is defined as:

For every T>0 and $\varepsilon>0$ the set of states x(T) that can be reached from $x(0)=x^*$, by using controls satisfying $\|u(t)-u^*\|<\varepsilon$, contains a small ball around x^* .

5 minute exercise:

Is the ball and beam

$$\ddot{x} = x\dot{\phi}^2 + g\sin\phi + \frac{2r}{5}\ddot{\phi}$$

nonlinearly locally controllable around $\dot{\phi}=\phi=x=\dot{x}=0$ (with $\ddot{\phi}$ as input)?

Remark: This is a bit more detailed model of the ball and beam than we saw in Lecture 1.



Technology

Healthy Living

VALLEY MALL

http://www.modbee.com/life/wheels/story/8015603p-8880060c.html

🛇 Members 🛇 WebMail 🛇 Connections 🛇 Riz Journal 🛇 SmartUpdate 🛇 Mktplace 🛇 Graduate Semi.



Assist system, part of a new \$2,200 option package for Toyota Motor

Corp.'s Prius gas-electric hybrid in Japan. Taste Buzzz Leisure & Style This is a bold and somewhat unnerving concept, a car that parks itself. Wheels As a driver, you've got to wonder as the Prius eases back toward the Faith & Values curb: What is this machine thinking? It's also difficult not to be gripped Friends & Family Travel by a "Look ma, no hands" thrill -- even if the system only partially Your Home fulfills its promise. Horoscope

THE ARTS But we'll get to the drawbacks later.

BUSINESS First, the logic behind this innovation.

COLUMNISTS GALLERIES

system. If you know Japan, it should come as no surprise that about 80 percent THE ASSOCIATED PRESS of its Prius buyers have opted for Intelligent Parking Assist. This is a

Look, Ma, no hands! To help drivers vexed by parallel parking, Toyota has created an Intelligent Parking Assist system that allows a vehicle to park itself. The system relies on a built-in computer, a steering sensor and a tiny camera in the vehicle's rear. The \$2,200 option, however, is only available so far on Tovota's Prius gas-electric hybrid in Japan, and has other limitations that make it far from the perfect hands-free parking

However...

And now for the major limitation: The system works only in situations where the car can continuously back up into a space -- not for those tight spots where you must inch your way into a space by going back and forth, wrestling with the wheel.

Unfortunately, such spots are quite common in Japan. And that's precisely when you wish you had a smart car that would graciously help you park.

For me, the parking system also took some getting used to.

You can't turn the car too much before you start parking because the car will get confused and tell you to start over. You must decisively glide straight into pre-parking position before the car will let you begin jiggling the arrows on the panel.

When I tried the system in our tiny parking lot at home, the system kept flashing warnings on the screen that the car was too close or too far from where I wanted to park.

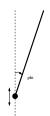
Bosch 2008 (Automatic parking assistance)

- Multiple turns
- parking lot > car length + 80 cm

More parking in lecture 12

Example

An inverted pendulum with vertically moving pivot point



$$\ddot{\phi}(t) = \frac{1}{I} (g + u(t)) \sin(\phi(t)),$$

where u(t) is acceleration, can be written as

$$\dot{x}_1 = x_2
\dot{x}_2 = \frac{1}{l}(g+u)\sin(x_1)$$

Example, cont.

The linearization around $x_1 = x_2 = 0, u = 0$ is given by

$$\begin{array}{rcl} \dot{x}_1 & = & x_2 \\ \dot{x}_2 & = & \frac{g}{l} x_1 \end{array}$$

It is not controllable, hence no conclusion can be drawn about nonlinear controllability

However, simulations show that the system is stabilized by

$$u(t) = \varepsilon \omega^2 \sin(\omega t)$$

if ω is large enough!

Demonstration | We will come back to this example later.

Bonus — Discrete Time

Many results are parallel (observability, controllability,...)

Example: The difference equation

$$x_{k+1} = f(x_k)$$

is asymptotically stable at x^* if the linearization

$$\left. \frac{\partial f}{\partial x} \right|_{x^*}$$
 has all eigenvalues in $|\lambda| < 1$

(that is, within the unit circle).

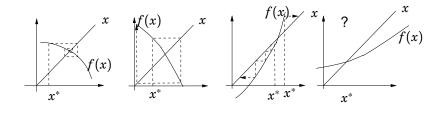
Example (cont'd): Numerical iteration

$$x_{k+1} = f(x_k)$$

to find fixed point

$$x^* = f(x^*)$$

When does the iteration converge?



Part IV: Simulation

Often the only method

$$\dot{x} = f(x)$$

- ACSL
- Simnon
- Simulink

$$F(\dot{x},x)=0$$

Omsim

```
http://www.control.lth.se/~cace/omsim.html
```

- Dymola http://www.dynasim.se/
- Modelica

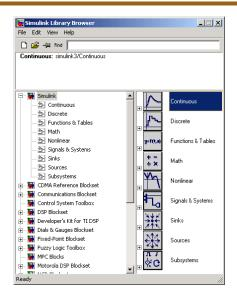
```
http://www.dynasim.se/Modelica/index.html
```

Special purpose

- ► Spice (electronics)
- ► EMTP (electromagnetic transients)
- Adams (mechanical systems)

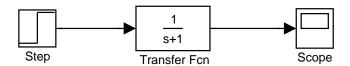
Simulink

> matlab
>> simulink

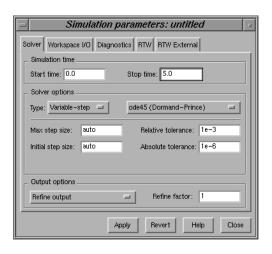


Simulink, An Example

File -> New -> Model
Double click on Continuous
Transfer Fcn
Step (in Sources)
Scope (in Sinks)
Connect (mouse-left)
Simulation->Parameters

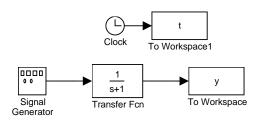


Choose Simulation Parameters



Don't forget "Apply"

Save Results to Workspace



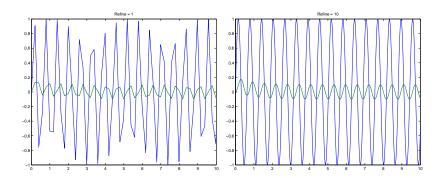
Check "Save format" of output blocks ("Array" instead of "Structure")
>> plot(t,y)

(or use "Structure" which also contains the time information.)

How To Get Better Accuracy

Modify Refine, Absolute and Relative Tolerances, Integration method

Refine adds interpolation points:



Use Scripts to Document Simulations

If the block-diagram is saved to stepmodel.mdl, the following Script-file simstepmodel.m simulates the system:

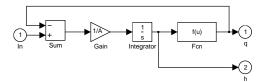
```
open_system('stepmodel')
set_param('stepmodel','RelTol','1e-3')
set_param('stepmodel','AbsTol','1e-6')
set_param('stepmodel','Refine','1')
tic
sim('stepmodel',6)
toc
subplot(2,1,1),plot(t,y),title('y')
subplot(2,1,2),plot(t,u),title('u')
```

Submodels, Example: Water tanks

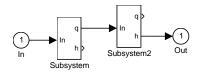
Equation for one water tank:

$$\dot{h} = (u - q)/A$$
$$q = a\sqrt{2g}\sqrt{h}$$

Corresponding Simulink model:



Make a subsystem and connect two water tanks in series.



Linearization in Simulink

Use the command trim to find e.g., stationary points to a system >> A=2.7e-3;a=7e-6,g=9.8;

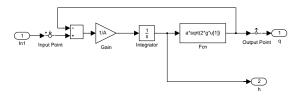
Linearization in Simulink, cont.

Use the command linmod to find a linear approximation of the system around an operating point:

```
>> [aa,bb,cc,dd]=linmod('flow',x0,u0);
>> sys=ss(aa,bb,cc,dd);
>> bode(sys)
```

Linearization in Simulink; Alternative

By right-clicking on a signal connector in a Simulink model you can add "Linearization points" (inputs and/or outputs).



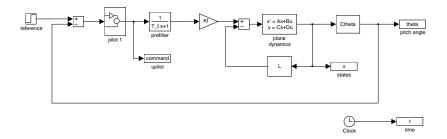
Start a "Control and Estimation Tool Manager" to get a linearized model by

Tools -> Control Design ->Linear analysis ...

where you can set the operating points, export linearized model to Workspace (Model-> Export to Workspace) and much more.

Computer exercise

Simulation of JAS 39 Gripen



- Simulation
- Analysis of PIO using describing functions
- Improve design

Today

- Linearization, both around equilibria and trajectories,
- Definitions of local and global stability,
- How to check local stability and local controllability at equilibria
- Simulation tool: Simulink,

Next Lecture

- Phase plane analysis
- Classification of equilibria